

OKLAHOMA



STATE RANKING OVERALL (OUT OF 50)

TOTAL COUNTS

BICYCLE FRIENDLY COMMUNITIES 3
BICYCLE FRIENDLY BUSINESSES 8
BICYCLE FRIENDLY UNIVERSITIES 3

SEE THE DATABASE MAP: BIKELEAGUE.ORG/BFA/AWARDS

#46

Summary

Oklahoma's category scores reflect that there are many places where Oklahoma's efforts related to bicycling could be improved, but there is one outstanding issue that rises above all others. That issue is spending – or lack thereof.

Oklahoma spends the least federal funding on bicycling and walking of any state - both as a percentage of all federal transportation funding and on a per capita basis. This lack of investment may contribute to a lack of physical activity and cardiovascular health issues, two areas where Oklahoma has ranked poorly in America's health rankings. Safe and comfortable places to bike and walk will not exist without public investment and the inability of the state to use federal funds for this purpose is a missed opportunity. Making progress in spending is essential to improvement for Oklahoma.

Feedback Points

Oklahoma has a poor record for spending federal funds on biking and walking improvements. On both a per capita basis and as a percentage of federal spending has spent less on biking and walking over the past five years than every other state. Oklahoma should change its project selection, development, and implementation processes in order to ensure that investments in biking and walking are made so that the safety and mobility of people who walk and bike is improved.

Adopt a statewide Complete Streets policy. The National Complete Streets Coalition has a model state policy and a variety of other resources to ensure adoption and implementation.

Add bicycle safety as an emphasis area in the state Strategic Highway Safety Plan and aggressively fund bike safety projects.

Oklahoma should commit to spending federal funds for biking and walking on biking and walking. Oklahoma transferred the maximum allowable amount from the Transportation Alternatives Program. This transfer means that these funds are more likely to be used for purposes that do not improve bicycling and walking. This is troubling given Oklahoma's record of not spending federal funds on biking and walking.

Oklahoma has adopted a texting ban for all drivers, but still lacks many of the laws that other states have enacted to combat distracted driving. Adopt a state law that requires the use of a hands-free device for cell phone use while driving to combat distracted driving and increase safety for everyone. Requiring the use of a hands-free device makes enforcement of texting laws easier by providing clearer evidence for enforcement.

STATE ADVOCACY GROUP: OKLAHOMA BICYCLING COALITION

Comparison States		
National (Overall)	Midwestern Region (out of 13)	
44. New Mexico	8. South Dakota	
45. Montana	9. Indiana	
46. Oklahoma	10. Oklahoma	
47. Kansas	11. Kansas	
48. North Dakota	12. North Dakota	

Categories	Rank out of 50
Infrastructure & Funding	41
Education & Encouragment	49
Legislation & Enforcement	26
Policies & Programs	49
Evaluation & Planning	42

Bicycle Friendly Actions ✓= Progres	✓= Progress ✓= New in 2017	
Complete Streets Law / Policy		
Safe Passing Law (3ft+)	*	
Statewide bike plan last 10 years		
2% or more fed funds on bike/ped		
Bicycle Safety Emphasis Area		

Federal D	ata on Biking	Rank
Ridership	0.2% of commuters biking to work ⁱ	45 /50
Safety	13.6 fatalities per 10k bike commuters ⁱⁱ	38 /50
Spending	\$0.26 per capita FHWA spending on biking and walking ⁱⁱⁱ	50 /50

¹ This figure is based upon the Census Bureau's American Community Survey (ACS) 5-year estimate.

^{II} This figure is based upon fatalities reported over a five-year period according to the National Highway Administration (NHTSA)'s Fatality Analysis Reporting System and the 2015 5-year ACS estimate of the number of bicycle commuters.

[■] FHWA spending is based upon projects coded using any of three project types associated with bicycling and walking projects through the Federal Highway Administration (FHWA)'s Fiscal Management Information System. To calculate per capita spending we used a five-year average for fiscal years 2011-2016 and the 2015 5-year ACS state population



Oklahoma Report Card: Detailed Category Scores

The Category Scores below are aggregated from smaller sub-categories—each of which is sorted in descending order, from the topic with the highest possible points available to least.

Infrastructure & Funding Ranked 41st of 50 States	
Design and Existence of Infrastructure Has the state made it easy to build bicycle infrastructure and installed a variety of infrastructure on state facilities?	0 /38 pts
State Transportation Funding Does the state report that funding is allocated to bicycling?	18 /28 pts
Use of Federal Transportation Funding Does the state take advantage of available federal funding for biking and walking?	2 /16 pts
Planned and Recently Built Bicycle & Pedestrian Facilities How many lane miles of bicycle and pedestrian facilities has the state reportedly planned to build and built?	10 /10 pts
State Transportation Funding Restrictions Does the state have any policies that limit the ability to fund bicycling and walking infrastructure?	5 /8 pts
Total of Possible 100 Points:	35 /100 pts

Policies & Programs Ranked 49 th of 50 States	
Complete Streets Does the state have a complete streets policy and processes to support its implementation?	3 /56 pts
Design and Access Policies Does the state have policies in place to ensure good design and access for people who bike and walk?	8 /25 pts
State of Practice Development Does the state support trainings on bicycle and pedestrian infrastructure and complete streets implementation?	0 /13 pts
Sustainable Transportation Policies Does the state work incorporate multi-disciplinary considerations in the development and implementation of transportation projects?	2 /6 pts
Total of Possible 100 Points:	13 /100 pts


Education & Encouragement Ranked 49 th of 50 States	
State DOT Education & Encouragement Support Does the state DOT support bicycling and walking events and education materials?	10 /35 pts
Mode Share Do many people bike to work and is that number increasing relative to other modes?	2 /30 pts
Driver Education Requirements Does the state require drivers to answer questions about bicyclist safety as part of the driver's licensing test?	5 /20 pts
Advocacy Does the state have a bicycle advocacy group that is a member of the League of American Bicyclists or was identified by the state?	15 /15 pts
Total of Possible 100 Points:	32 /100 pts

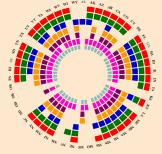
Evaluation & Planning Ranked 42 nd of 50 States	
State DOT Bicycle & Pedestrian Plans Does the state have a bicycle and/or pedestrian plan and does that plan follow best practices?	13 /48 pts
Bicycle and Pedestrian Safety Has the state made bicyclist and pedestrian safety an emphasis and what does data say about safety?	15 /34 pts
Understanding People who Bike and Walk Does the state have programs in place to collect data on people who walk and bike?	7 /10 pts
Formal User Group Engagement Does the state have an official Bicycle and/or Pedestrian Advisory Committee and does it follow best practices?	8 /8 pts
Total of Possible 100 Points:	43 /100 pts


Legislation & Enforcement Ranked 26th of 50 States Laws that regulate driver behavior and methods of enforcement Does the state have strong comprehensive distracted driving **17**/37 pts laws and allow photo enforcement? Laws that restrict the behavior of people who bike and walk **20**/28 pts How does the state unnecessarily restrict the behavior of people who bike and walk? (low points = more restrictions) Laws that create protections for people who bike and walk Does the state have laws that provide specific protections for **25**/25 pts people who bike and walk? Laws that influence the built environment **2**/10 pts Does the state allow speed limits of 20 mph or less? Total of Possible 100 Points: 64/100 pts

Dig into the data: Robust interactive report + Downloads

The Bicycle Friendly State survey used to create this ranking is also the basis for a biennial report. Explore tons of bicycling, walking, & health data on states and cities at **bikingandwalkingbenchmarks.org**.










OKLAHOMA



STATE RANKING **OVERALL** (OUT OF 50)

TOTAL COUNTS

BICYCLE FRIENDLY COMMUNITIES 3
BICYCLE FRIENDLY BUSINESSES 8 BICYCLE FRIENDLY UNIVERSITIES 3


SEE THE DATABASE MAP: BIKELEAGUE.ORG/BFA/AWARDS

SMART CYCLING RESOURCES



Bike Safety Education is a key component to keeping roadways safe for all users. Having League Cycling Instructors (LCIs) in your state creates more opportunities for bike safety education to be shared. LCIs are certified by the League through an intense 3-day seminar focused on how to effectively deliver the Smart Cycling curriculum. To host a LCI seminar in your state, contact education@bikeleague.org.

Visit bikeleague.org/ridesmart to access Smart Cycling videos, Smart Cycling Quick Guides (available in English & Spanish), and Smart Cycling manuals.



ABOUT THE LEAGUE & MEMBERSHIP

Support the League by becoming a member today and add your voice to the bicycling movement! Over 75% of our funding comes from individuals. Members support our timetested programs like Bicycle Friendly America, Smart Cycling and Federal Advocacy. As a member, you'll enjoy valuable perks like Bicycling Magazine, discounts at dozens of national bike retailers and manufacturers, and exclusive pricing to the National Bike Summit. Together, let's advance bicycling on Capitol Hill and in your community!

WE BELIEVE

Bicycling brings people together. When more people ride bikes:

- » Life is better for everyone;
- » Communities are safer, stronger and better connected:
- » Our nation is healthier, economically stronger, environmentally cleaner and more energy independent.

is a nation where everyone recognizes and enjoys the many benefits and opportunities of bicycling.

OUR MISSION

is to lead the movement to create a Bicycle Friendly America for everyone. As leaders, our commitment is to listen and learn, define standards and share best practices to engage diverse communities and build a powerful, unified voice for change.

>> ADD YOUR MOMENTUM AT BIKELEAGUE.ORG/JOIN