


How to Host a League Cycling Instructor Seminar

Certification as a League Cycling Instructor (LCI) requires the meeting of specific prerequisites and the successful completion of a 23-hour seminar arranged by a Site Facilitator and conducted by a designated League Cycling Coach. The first step in the seminar process is an expression of interest from a community — and then the planning begins! This infographic is a primer on the roles and responsibilities in putting on a successful Seminar. For more information visit www.bikeleague.org/ridesmart or contact education@bikeleague.org, 202-822-1333.

SITE FACILITATOR: The Site

and collaborates with the Coach. This person should be a self-starter, passionate about biking, and want to spread education throughout their community.



REQUIREMENTS

» The Site Facilitator must submit a signed Memorandum of Understanding with the League 90 days before the seminar.

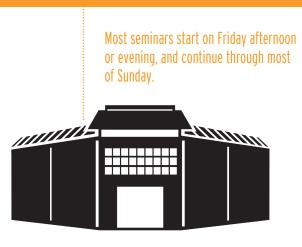
» The seminar requires a minimum of 8 paid and qualified candidates and a maximum of 16. No seminar will be held with fewer than 8 candidates who are qualified and registered 21 days before the seminar date.

» During the seminar, the Site Facilitator will maintain a roster of candidates with emergency contact information and maintain a daily sign-in sheet.

» At the conclusion of the seminar, the Site Facilitator and Coach will hold an interview with each candidate to certify them as an LCI or recommend additional training.

» The Site Facilitator will collect and forward Seminar Feedback forms to the League


LOCATION: The Site Facilitator is in charge of finding a location for the training that has a classroom and parking lot. During the seminar, the Site Facilitator is also the point of contact for the building, and maintains a daily "sign in" sheet for





TIP: Find a location that allow bikes in the building, or bring extra bike racks to lock them outside

The CLASSROOM should be able to seat at least 16 people, ideally a minimum of 30 ft x 22 ft in size. Audio Visual technology must be available in the room. Wifi is recommended but not required.



The PARKING LOT should be unused during the weekend, not have obstacles, and be big enough for multiple drill areas (100 ft x 80 ft)

TIP: If the seminar is held when there's potential for adverse weather, ensure there's a parking garage nearby.

PROMOTION: An essential duty of the Site

Facilitator is to use their networks to recruit and encourage qualified students to attend the Seminar. The League includes the Seminar on our local word-of-mouth.





TIP: Be clear about the cancellation policy for registrants. - 30 days: Full refund minus \$75 fee - 21 days: 50% refund - After 21 days, no refunds

Qualified participants must:

- >> Have successfully completed Smart Cycling -The Complete Course (consists of classroom & on-bike instruction)
- \gg Be a member of the League (\$50)
- » Pay a \$500 registration fee
- >>> Have access to a bike, helmet and lights

Registrants will receive a packet from the League including a written assessment that must be submitted 14 days before the training. Registrants must score at least 85% to be admitted as an LCI candidate. The Coach will make the final determination of candidates qualifications for admission.

TIMELINE to Organizing a Seminar

Designate a Site Facilitator >> Turn in MOU to League >> Secure a suitable facility for the seminar >> Start recruiting qualified students

60 davs

Spread the word! \gg Focus on recruitment! >> Contact local advocacy organizations, bike clubs and other groups



Contact the League for Coach information 📎 Begin dialogue with **Coach about shared responsibilities** Continue recruitment



COLLABORATION: There are a number of points in which the Site Facilitator will coordinate with the seminar Coach. Communication is essential since the Coach is usually not available on site until the seminar and is often unfamiliar with the site city.



TIP: Get the training agenda from the Coach in advance of the seminar so you're informed and better prepared for logistics

Many coaches find it helpful for the Site Facilitator to compile a list of » food options / restaurants

- » lodging / hotels / hostels
- » medical facilities

The Site Facilitator will help research and plan a ride route for on-bike testing that best meets the need of the time allotment & test criteria.

TIP: Send ride route to participants in advance so everyone is prepared for where the ride will be – especially those from out of town!



The Site Facilitator will help find LCI assistants, who provide crucial support to the Coach during the Seminar, including grading on-bike testing.

TIP: Send the grading sheet to the LCI assistants in advance so thay know what to expect.



» Early bird rate ends. **Registration rate increases** bv \$75.

